



visEUalisation

Analysis of the Open Source Software. Explaining the pros and cons of each one.

visEUalisation

HOW TO DEVELOP INNOVATIVE DIGITAL
EDUCATIONAL VIDEOS

2018-1-PL01-KA204-050821







Content:

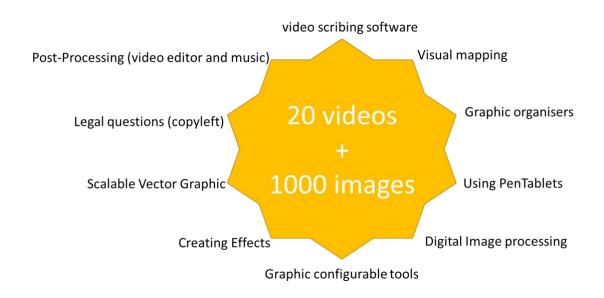
Intro	oduction	3
1.	Video scribing software	4
2.	Digital image processing	23
3.	Scalable Vector Graphics Editor	28
4.	Visual Mapping	32
5.	Configurable tools without the need of knowledge or graphic design skills	35
6.	Graphic organisers: Groupings of concepts, Descriptive tables, Timelines, Spiders, V	enr
diag	rams	38
7.	Creating Effects	43
8.	Post-Processing	45
9.	Music&Sounds Creator and Editor	46
10.	Imprint	47





O1/A2. Analysis of the Open Source Software

Introduction



To make the videos analyzed different Open Source Softaware, every note that software development principals are:

- 1. Video scribing software
- 2. Digital image processing
- 3. Scalable Vector

Likewise, there is an additional software that will serve to improve the videos, such as:

- 4. Visual Mapping.
- 5. Graphic organisers.
- 6. Graphic configurable tools.
- 7. Creating Effects.
- 8. Pos-Processing.

It should also work as using pen tablets and take into account legal question when using media issues.

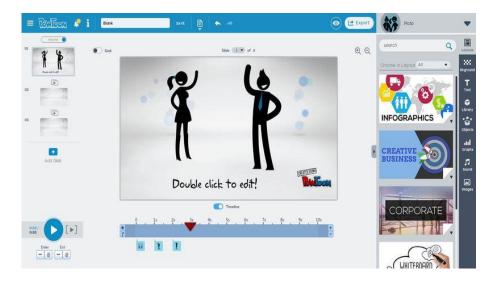




1. Video scribing software

PowToon





WEBSITE: https://www.powtoon.com/home/??

DEFINITION:

PowToon is an online animation application that allows users to view and create animated cartoons with objects, text, image and sound predetermined or uploaded by the user.

It brings fun and dynamism to the teaching-learning process. It shows a new way of communicating ideas and knowledge. It can be exhibited in any type of medium (school, work ...). It is saved in the form of a cloud.

ADVANTAGE:

- It is a simple, complete and efficient presentation service.
- You can make your presentations totally free and without time limit.
- It provides a variety of templates, canvases, characters and themes.
- Instrucciones throughout the process.
- You can add music or voice to your presentation.
- You can share your creation through social networks.





DISADVANTAGES:

- It is a bit difficult to export.
- It is not a collaborative tool.
- There is no version to download.

COMPARISON OF POSSIBILITIES OF DIFFERENT PLANS:

	Free	Starter	Pro	Pro+	Agency
FEATURES	Best for Personal Use	Best for Starting Out	Best for Professionals & Entrepreneurs	Best for Small & Medium Businesses	Best for Designers, Animators & Agencies
Exports	With Powtoon branding	1 premium export per month	5 premium exports per month	Unlimited premium exports	Unlimited premium exports
Max Length	Up to 3 mins (HD)	Up to 5 min (Full HD)	Up to 10 min (Full HD)	Up to 20 min (Full HD)	Up to 30 min (Full HD
Storage	100 MB	1 GB	2 GB	10 GB	100 GB
Powtoon branding removed		~	~	~	~
Download as MP4		~	~	~	~
Privacy Control		~	~	✓	~
24/7 Priority Support		~	~	~	~
Commercial Use Rights		~	~	~	~
Third-Party Resell Rights					~
Upload Custom Fonts					~
Advanced Animation	Coming Soon!				~





Vyond

V YON D



WEBSITE: https://www.vyond.com/

DESCRIPTION:

Vyond is a cloud-based animated video creation platform owned by GoAnimate, Inc. It is designed to allow business people without animation skills to "quickly" and "easily" create animated videos. These videos can be created in multiple styles, including 2D animation and blackboard animation.

ADVANTAGE:

- Does not require space on the device to use it
- Can be used for many cases
- The storage is in the cloud

DISADVANTAGES:

- It's pay
- You cannot download the made videos
- As soon as the trial period ends we cannot edit the video





COMPARISON OF POSSIBILITIES OF DIFFERENT PLANS:

For personal use

US \$49/month or US \$299/year

per seat

Choose Plan

Enjoy unlimited video production, unlimited download and export tools, and import audio or images to get your feature film up and running.

ESSENTIAL FEATURES

- ✓ 720p resolution download
- ✓ Vyond logo in all videos
- Character Creator (Business Friendly and Whiteboard)
- ✓ 1-click MP4 creation

For individual business use

US \$89/month or US \$649/year

per seat

Choose Plan

The ideal plan for individual business needs. Export animated GIFs and videos - with your own branding, live chat support, and access to the Vyond Community.

PREMIUM FEATURES

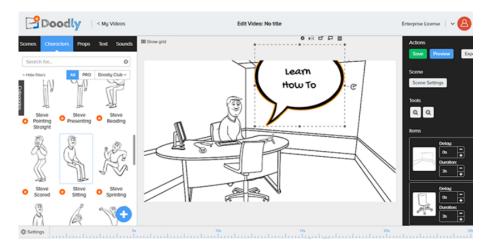
- ✓ 1080p and 720p resolution download
- ✓ No Vyond logo on videos
- ✓ Export as animated GIF ⑦
- Live chat support
- Access to Vyond Community
- Character Creator (Business Friendly and Whiteboard)
- 1-click MP4 creation





Doodly





WEBSITE: https://www.doodly.com/

DEFINITION:

Doodly is another platform for video production, which has the peculiarity that its "style" is based on blackboards, which can include animations and vignettes with audio.

ADVANTAGE:

It is very intuitive to use and allows you to download high definition files to be shared in the different platforms available (Youtube, Vimeo, etc).


DISADVANTAGES:

The problem is that doodly does not have a free version.





COMPARISON OF POSSIBILITIES OF DIFFERENT PLANS.







Animatron





WEBSITE: https://www.animatron.com/studio

DEFINITION:

Animatron is a simple and powerful online tool that allows you to create stunning HTML5 animations and interactive content.

This editor allows you to design and publish movies, banners, and infographics that work everywhere, from desktop browsers to mobile devices and without the need to program.

Additionally, you can invite other people to collaborate on a project, by sending a link to it.

It also has functions to share your work: through a link or pasting the insertion code in a website.

ADVANTAGE:

- Ability to create private projects.
- Give the option to import vector images.
- It allows to import image and audio to the animation.
- It offers the ability to export the project to HTML5.
- Give the option to export the project to SD video and HD video.
- Bill the option to import 30 seconds of the projects to an animated GIF.

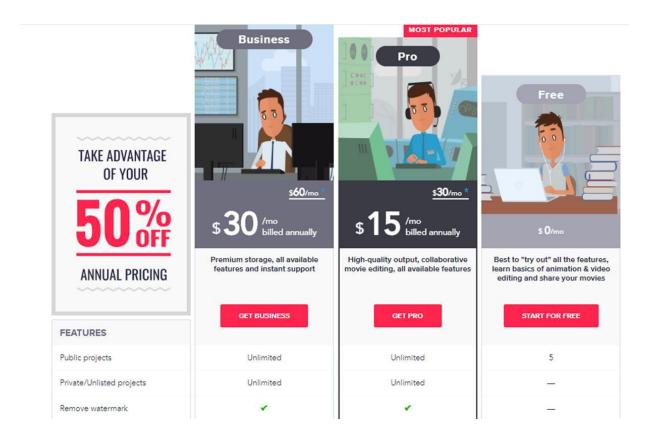




DISADVANTAGES:

- A little complicated to understand the operation.
- The paid version is required to save the projects in private.

COMPARISON OF POSSIBILITIES OF DIFFERENT PLANS:

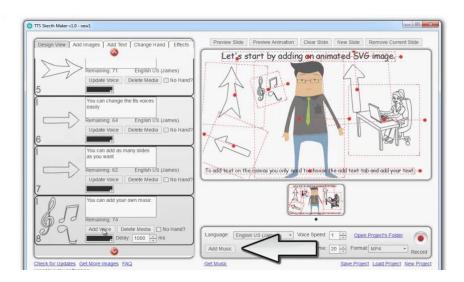






TTS Sketch Maker





WEBSITE: http://ttssketchmaker.com/

DEFINITION:

TTS Sketch Maker is a whiteboard animation software for creating videos. It allows to generate videos and include voices easily.

ADVANTAGE:

- It has a quality text to speech function.
- It allows adding voice to animations with ease.
- It is quite flexible and comes with several voices.

DISADVANTAGES:

The problem is that TTS Sketch Marker does not have a free version.





COMPARISON OF POSSIBILITIES OF DIFFERENT PLANS:

TTS SKETCH MAKER (FULL)

Regular Price US\$97.00

One-Off Payment

37⁵

1 Software License

1 Walkthrough Video

4 Video Formats(Export)

5 Backgrounds

6 Training Videos

12 Fonts

25 TTS Voices

150 SVG Path Animated Images

Add your own Images

Add your own Backgrounds

Add your own MP3 Music

100% All Video Rights

30 Days Money Back Guarantee

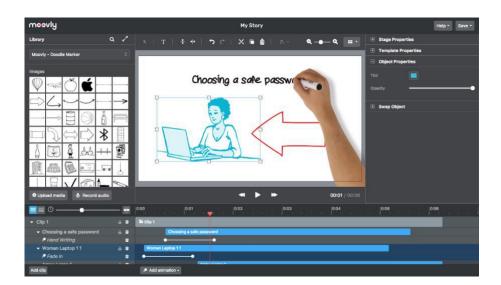
365 Days Support/Updates





Moovly





WEBSITE: https://www.moovly.com/

DEFINITION:

Moovly is a multimedia platform that allows people to create attractive multimedia content, making it affordable, intuitive and simple. It is a tool to create animations and videos. The animations created with Moovly are shared on the network in video format, exporting them to YouTube and Facebook.

ADVANTAGE:

The simplicity of its use, the wide gallery of elements to incorporate our creations and the possibility of using our own audio and image files.

It allows to have a personal library to which you can add graphics, photographs, sounds, music and personal videos. as well as being able to record our voice directly to the project.

It has a free version.

DISADVANTAGES:

It works only with an Internet connection.



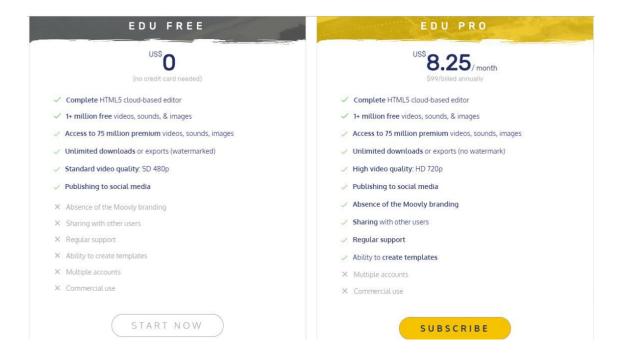


It has some restriction of stage control and camera movements.

The animations that can be obtained from the program are more informative-explanatory and not animated.

Its interface is quite complex.

COMPARISON OF POSSIBILITIES OF DIFFERENT PLANS:







Renderforest





WEBSITE:

https://www.renderforest.com/es/video-animation

DEFINITION:

Program with a pleasant aesthetic and easy to use, since the user selects a template and personalizes it with its own texts, images or audios.

It has several purchase options for the full version, very cheap and adaptable.

ADVANTAGE:

Practical and easy to use.

It allows work and storage on the web.

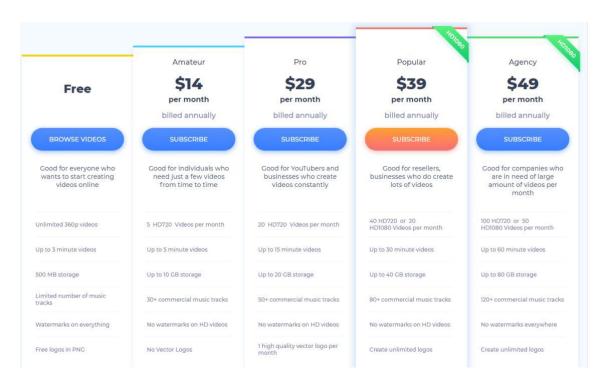
DISADVANTAGES:

In the free version the watermark is very noticeable and the download quality of the video is very low.





COMPARISON OF POSSIBILITIES OF DIFFERENT PLANS:







Explee





WEBSITE:

https://explee.com/

DESCRIPTION:

It is a web-based digital creation application that allows users to create dynamic presentations and animations. It has three main areas: editing the scene, a content library and a timeline to handle the creation of the product.

ADVANTAGE:

- It allows you to upload content, your own images or use the ones offered by your extensive library.
- In terms of audio options, users can upload their own music and generate audio through voice over.
- To use any content, just drag and drop in the scene.
- The timeline is very simple to use and has a preview button, so that creators can see what the final product will be like.

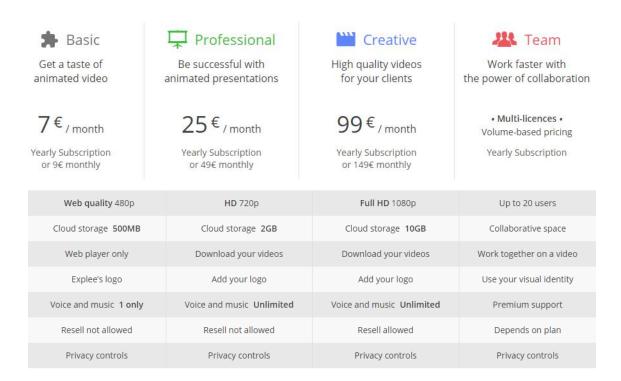




DISADVANTAGES:

- Most of the images that we can use from your library follow the same design pattern: appearance of monochromatic or too simplistic drawings.
- The free version publicly stores the content that is created in Explee without the possibility of applying any privacy control.

COMPARISON OF POSSIBILITIES OF DIFFERENT PLANS:








Academic Presenter





WEBSITE:

https://www.academicpresenter.com/

DEFINITION:

Academic Presenter is a software which enables users to prepare a special type of vector-based presentations.

ADVANTAGE:

- Downloadable and free version.
- Build graphs and frames.
- Animation which transitions in camera and elements

DISADVANTAGE:

- The software only support one screen.





VideoScribe





WEBSITE:

https://www.sparkol.com/en/

DEFINITION:

VideoScribe is a tool that allows exportable presentations in video format and with pleasant visual effects, the most outstanding of which is that the text is written by a hand and the images drawn in the same way, creating the sensation of being in front of a blackboard or notebook.

ADVANTAGE:

- Trial versions.
- Interesting to start.
- They are quite similar software: There are no appreciable differences. Known one, you can work with everyone.

DISADVANTAGE:

- Freemium versions: pay for more
- Watermark / logos in free trial versions
- Limits: resolution, video time, libraries, music, etc.





COMPARISON OF POSSIBILITIES OF DIFFERENT PLANS:





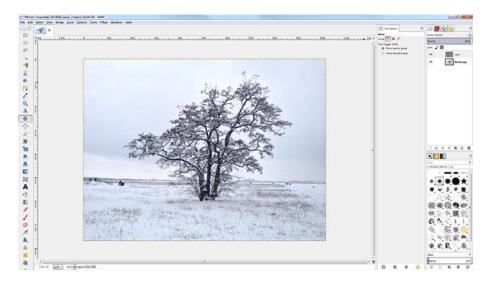


2. Digital image processing

GIMP



Website: https://www.gimp.org/



Definition:

GIMP is a program for editing digital images in the form of a bitmap, both drawings and photographs. It is a free program.

A great free 2D image editor, it offers multitude tools, filters and advanced image control panels.

ADVANTAGE:

- Free.
- Easy to use.
- Great 2D editing possibilities.
- It has a large number of extensions
- Great support community
- Allows work with layers
- You can create PDF
- A plugin is available to export to CMYK





DISADVANTAGES:

- Something difficult to use
- Poorer text editing.
- Requires practice

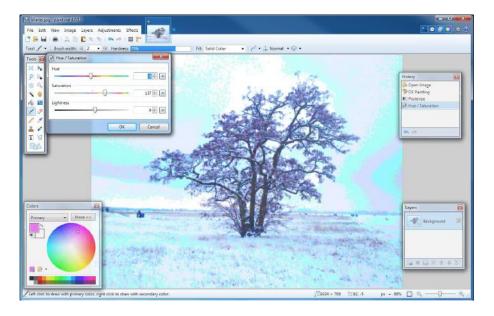




Paint.NET



Website: https://www.getpaint.net/index.html



Definition:

Paint.NET is an image and photo editing software for PC running Windows. It has an intuitive and innovative user interface with support for layers, unlimited undo, special effects and a wide variety of useful tools. It has an online community and tutorials.

ADVANTAGES:

- Very active community and many extensions available
- You can work with layers
- Allows manual resolution definition
- Supports 8 different file formats

DISADVANTAGES:

- Only for Windows
- Reduced palette of functions in the basic installation
- You cannot save PDF





PixIr Editor & Express



WEBSITE: https://pixlr.com/



DEFINITION: On the Pixlr website, the user can access two tools with which to carry out different tasks, Pixlr Editor, on the one hand, and Pixlr Express, on the other, both available both as a web application and as a desktop version (Windows and macOS), as well as for iOS or Android mobile devices. Pixlr Express is an agile and versatile digital image editor, very easy to use and clean and clear, despite the abundance of effects to apply overlays and frames, among many other options. The tool supports the formats JPEG, PNG, TIFF, BMP and the own PXD format, although it only allows saving in JPEG. Pixlr Editor has advanced options and offers to retouch images, work in layers, use curves, crop, correct color, etc., until composing a total of more than 25 professional editing functions.





ADVANTAGES:

- Web app, mobile application and desktop installation
- Quick and easy editing with PixIr Express
- Large palette of Pixlr Editor functions
- Allows work with layers and gradation curves
- Full screen mode

DISADVANTAGES:

- Only save image formats
- Lacks CMYK mode
- 96dpi automatic resolution





3. Scalable Vector Graphics Editor

Techniques to design for painting in the way we need for using in video scribing.

Inkscape



WEBSITE: https://inkscape.org/



DEFINITION:

Inkscape is professional graphics vector software for Windows, Mac OS X and GNU / Linux. It is used by professional designers and amateurs from around the world to create a variety of graphics such as illustrations, icons, logos, diagrams, maps and web designs. Inkscape is a free and open source software that uses SVG (Scalable Vector Graphic)

ADVANTAGE:

- You can import different types of formats and export many vector-based formats.
- The main objective of Inkscape is to create a powerful and comfortable drawing tool, compatible with XML, SVG and CSS standards.
- Community of users and developers using an open development system that is easy to learn, use and improve.





DISADVANTAGE:

The CMKY color model is the standard in graphic printing and widely used in the industry, and InkScape is not able to export the work in this model natively and although there are ways to achieve it, perfect results are not guaranteed.

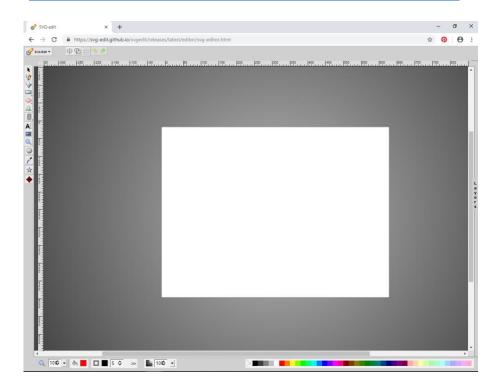




SVG-Edit



WEBSITE: https://svg-edit.github.io/svgedit/releases/latest/editor/svg-editor.html



DEFINITION:

SVG-edit is a web-based free and open-source vector graphics editor. It can be used to create and edit Scalable Vector Graphics (SVG) images from within a web browser, not requiring additional software installation.

ADVANTAGE:

- Works in your web browser
- No server-side processing

DISADVANTAGE:

- Fewer advanced tools than rivals

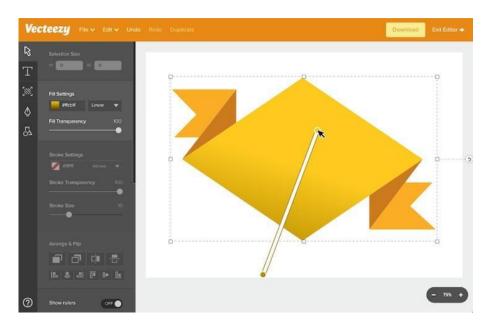




Vecteezy

Vecteezy

WEBSITE: https://www.vecteezy.com/editor



DEFINITION:

Vecteezy is an online and free vector editor, with which you can make any type of design from your web browser.

ADVANTAGE:

- One of the advantages of the utility is its large library, which has a large number of predetermined graphics. And they can be completely edited (changing the color, size, etc.)
- Nothing hidden behind a paywall
- Good choice of vector elements
- Simple to use

DISADVANTAGE:

- Requires a free account to save work



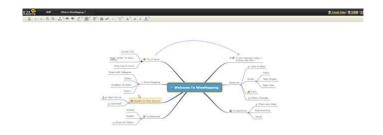


4. Visual Mapping.

Wise Mapping



WEBSITE: http://www.wisemapping.com/

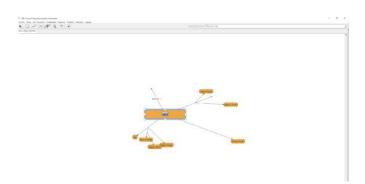


DEFINITION: WiseMapping is a tool that allows the creation and edition of mental maps online, that is, there is no need to download and install a program on the computer, but it works on the web

Visual Understanding Environment



WEBSITE: https://vue.tufts.edu/download/index.cfm



DEFINITION:

The Visual Understanding Environment or VUE is a free, open-source concept mapping application written in Java.

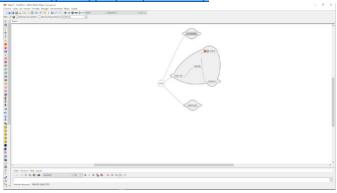




Free Mind mind mapping software.



WEBSITE: https://sourceforge.net/projects/freemind/



DEFINITION:

FreeMind is a computer program that allows the elaboration of mental maps or concepts, programmed in Java.

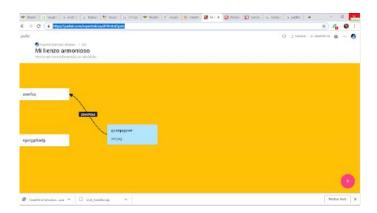
Padlet



WEBSITE: https://padlet.com/rupertoibiza/d10mkct5pstc

DEFINITION:

Padlet is a web 2.0 tool that allows you to store and share multimedia content, it is basically a digital wall which can be used as a personal bulletin board or a collaborative blackboard.







Mindomo



WEBSITE: https://www.mindomo.com/es/mindmap/3ec92cd0a02747f282f24dfe95aa41f5



DEFINITION:

Mindomo is a collaborative creation software online mind mapping where users can create, view and share mind maps in your browser.





5. Configurable tools without the need of knowledge or graphic design skills.

Voki



WEBSITE: https://www.voki.com/presenter/create



DESCRIPTION: Voki is a free web-based application that allows you to create a virtual character, an educational avatar that speak according to your instructions.



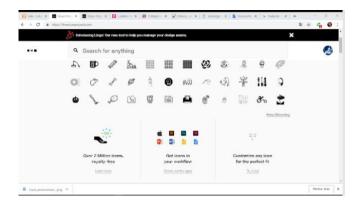


The Noun Project

The Noun Project



WEBSITE: https://thenounproject.com/

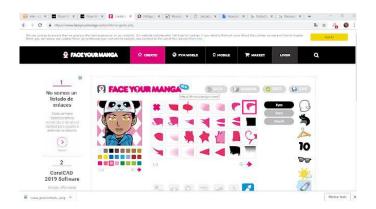


DEFINITION: Application to download millions of icons

Face Your Manga



WEBSITE: https://www.faceyourmanga.com/editmangatar.php



DEFINITION: FaceYourManga is one of the best known sites for drawing avatars with a touch of manga.

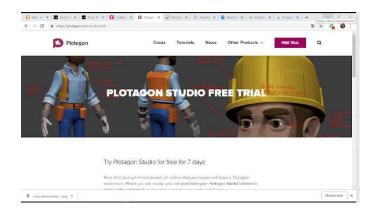




Plotagon



WEBSITE: https://plotagon.com/studiotrial/

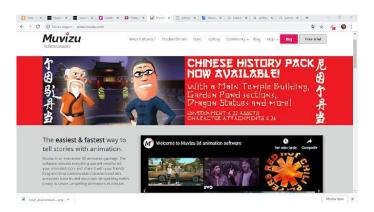


DEFINITION: Plotagon is a program to create your own 3D movies from a script.

Muvizu



WEBSITE: http://www.muvizu.com/



DEFINITION: Free program for Windows, which allows you to create animations with lights, with image effects, with relatively realistic movements and with very simple scenarios to create and alter.





6. Graphic organisers: Groupings of concepts, Descriptive tables, Timelines, Spiders, Venn diagrams.

Word Cloud Organisers:

Wordsift

WEBSITE: https://wordsift.org/



DEFINITION: Wordsift is a tool that, through the introduction of a text, phrase or paragraph, searches related pages on Google that may interest us through keywords, images and words related to the information we have entered, such as a kind of visual thesaurus and all in one page.

World Cloud Generator

WEBSITE: https://www.wordclouds.com/



DEFINITION: Wordclouds is a generator of word clouds and cloud clouds for free and online.





TagCrowd

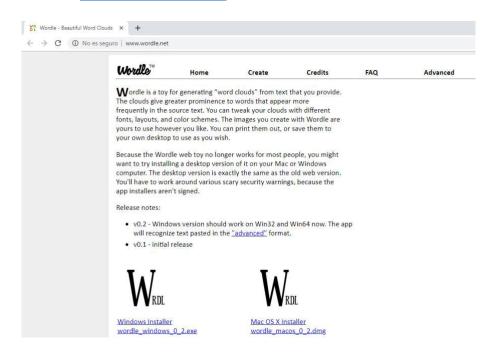
WEBSITE: https://tagcrowd.com/



DEFINITON: Tagcrowd is a free online tool that helps us create word clouds, that is, represents in an image words or tags taken from a text or web.

Wordle

WEBSITE: http://www.wordle.net/



DEFINITION: Wordle is a free online application used to generate word clouds that can be given various visual formats, from any text chosen by the user.





ABCya! World Clouds

WEBSITE: https://www.abcya.com/games/word_clouds

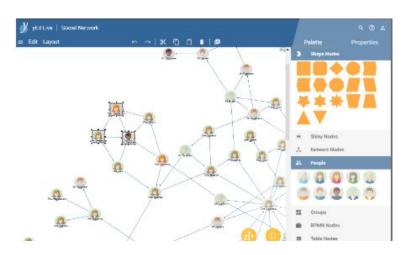


DEFINITON: This tool serves to present a series of words or labels in graphic form with different colors and sizes depending on the relevance of a word.

Diagramming tools

yEd

WEBSITE: https://www.yworks.com/products/yed



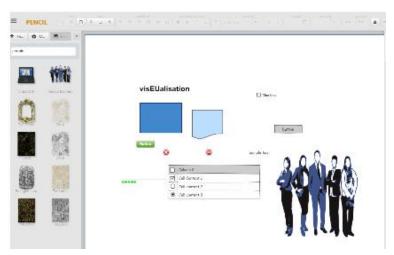
DEFINITION: yEd is a powerful desktop application that can be used to quickly and efficiently generate high quality diagrams, and most importantly, Concept Maps and Mind Maps.DEFINITION:





Pencil

WEBSITE: https://pencil.evolus.vn/

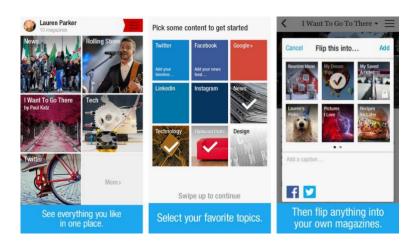


DEFINITION: Pencil is built for the purpose of providing a free and open-source GUI prototyping tool that people can easily install and use to create mockups in popular desktop platforms.

Other Diagramming tools

Flipboard

WEBSITE: https://flipboard.com/



DEFINITION: Flipboard is a collector and reader of news on the Internet, it allows us to easily filter and select the material





Clipix

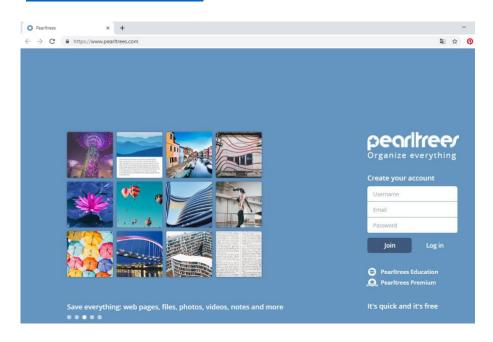
WEBSITE: https://www.clipix.com/



DEFINITIION: an organizational tool, file marking, file sharing and online.

Pearltrees

WEBSITE: https://www.pearltrees.com/



DEFINITION: is a visual and collaborative tool that allows users to organize, explore and share any URL that is online.





7. Creating Effects

ButtleOFX



WEBSITE: https://buttleofx.wordpress.com/



DEFINITION: ButtleOFX allows you to easily create special effects for your photos and videos thanks to its features.

Natron



WEBSITE: https://natrongithub.github.io/



DEFINITION: Natron is a powerful Digital Compositor that can handle of your needs. Its the most flexible open source compositor for the visual effects community.





FXhome



WEBSITE: https://fxhome.com/imerge-pro



DEFINITION: Build professional-level composites with flexible layers, automatic keying tools, and no fear of baked-in changes. Edit files and tackle green screen with the industry's most intuitive chroma key.





8. Post-Processing

Video Editor

DaVinci Resolve



WEBSITE: https://www.blackmagicdesign.com/products/davinciresolve/



DEFINITION: DaVinci Resolve is a non-linear video editing software.





9. Music&Sounds Creator and Editor

Audacity



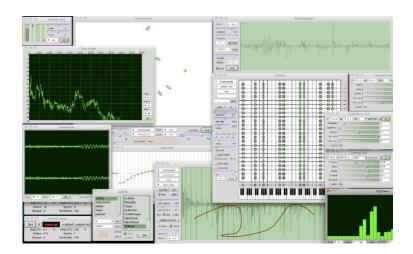
WEBSITE: https://www.audacityteam.org/



DEFINITION: Audacity is a free multiplatform software application, which can be used for recording and editing audio, distributed under the GPLv2 + license.

SuperCollider

WEBSITE: https://supercollider.github.io/



DEFINITION: SuperCollider it is an environment for audio synthesis in real time and algorithmic composition.

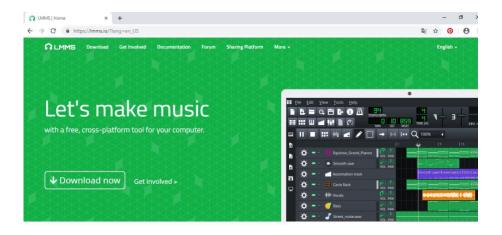




LMMS



WEBSITE: https://lmms.io/



DEFINITION: LMMS is a digital audio workstation of free software and multiplatform that allows to produce music with the computer.

10. Imprint

The European Commission's support for the production of this publication does not constitute an endorsement of the contents, which reflect the views only of the authors, and the Commission cannot be held responsible for any use which may be made of the information contained therein.

visEUalisation – How to develop innovative digital educational videos

www.viseualisation.eu

Lead Partner:

Fundacja Ad Meritum

www.admeritum.com.pl www.sbico.eu





Partners:

2Kroner Julia Keil und Jan Schröder GbR

www.2kroner.de

alp-activating leadership potential (Irene Rojnik und Julia Braunegg)

www.alp-network.org

Asociacion de investigacion de la industria del juguete conexas y afines

www.aiju.info/en